

Date: xx/xx/2025

To: xxx Company

# Company research report

(Unlisted company English Standard version A · Vietnam accounting standard)

## VIETNAM SAMPLE REPORT JOINT STOCK COMPANY

VERAC COMPANY LIMITED.

#### **Disclaimer**

We, VERAC, endeavored to ensure the accuracy of the information in this report ("The info"). However, the adoption of The info depends on clients' judgments and responsibilities. In relation to the use of The info, VERAC will be no liability whatsoever for any direct or consequential loss arising. For the dates in the report, in particular, are dates that have been written in official documents, the actual situation might be different. In addition, our company strives to gather The info as much as possible. However, please be noted that it also depends on the development status of such information and statistics of the survey.



# **Content**

1.	Company profile	P3
2.	Changes in Total Employees	P4
3.	Business Partner Information	P4
4.	Purchasing and Sales Information	P4
5.	Bank / Outstanding loans / Classification of debts	P5
6.	Loan situation in the past 12 months	P6
7.	Special mentioned debts in the past 12 months	P6
8.	Bad debt history in the past 5 years	P6
9.	Board of Directors and Shareholders	P7
10.	Linkage	P8
11.	Balance Sheet	P9
12.	Income Statement	P11
13.	Financial indicators	P12
14.	Financial charts	P13
15.	Changes in Total Assets, Equity, Net Sales and Net Profit After Tax	P14
16.	Credit rating	P16
	Disclaimer	P18

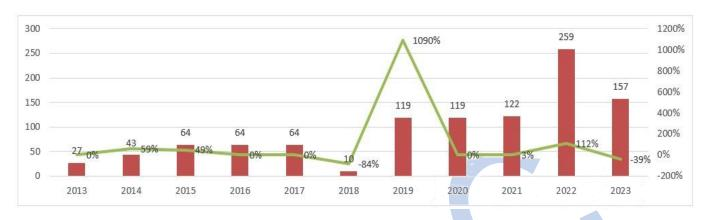


## 1. COMPANY PROFILE

Company name	VIETNAM SAMPLE REPORT JOINT STOCK COMPANY		
Native name	CONG TY CO PHAN VIETNAM SAMPLE REPORT		
Registration address	1234 Nguyen Hue Street, District 1, Ho Chi Minh City, Vietnam		
Type of registration address	Owned		
Operation address	999 Pasteur Street, District 3, Ho Chi Minh City, Vietnam		
TEL	84-28.1234-5678		
FAX	84-28.1234-5677		
Email	info@abc.com.vn		
Website	www.abc.com.vn		
Established date	DD/MM/YYYY		
Listed year	Unlisted		
Tax code	0123456789		
Tax code issued date	DD/MM/YYYY		
Business Registration No.	0123456789		
Legal form	Joint Stock Company		
Status of business	Normal		
Main business lines	Manufacture of electric wire, electric cable, aluminum cable		
Authorized capital	VND 4,000,000,000,000- (Contributed Capital DD/MM/YYYY)		



#### 2. CHANGES IN TOTAL EMPLOYEES



# 3. BUSINESS PARTNER INFORMATION (DD/MM/YYYY)

- Purchasing and procurement

Domestic:

International:

- Sales

Domestic:

International:

# 4. PURCHASING AND SALES INFORMATION (DD/MM/YYYY)

- Purchasing and procurement

Domestic:

International:

- Sales

Domestic:

International:

# **Payment Method**

• Domestic: cash, bank transfer

• Overseas: letter of credit, remittances



## 5. BANK / OUTSTANDING LOANS / CLASSIFICATION OF DEBTS

No.	Bank name	Location	Term	Classific ation of debts	Loan Million VND	Date
1	Nam A Commercial Joint Stock Bank (Nam A Bank) -	Ho Chi Minh City, Vietnam Tel:+84-28.3929-000	Short term	1	299,900	DD/MM/YYYY
	Head Office		Subtot	cal	299,900	
	Joint Stock Commercial Bank for	Dinh Dyong Duoyings	Short term	1	39,150	
2	Investment and Development of Vietnam (BIDV) - Nam Binh	1 1 61: 1 841 / / 4 3 / 3 1 1 1 1 1	Medium term	1	1,167	DD/MM/YYYY
	Duong Branch		Subtotal		40,317	
3	Vietnam Joint Stock Commercial Bank for Industry and Trade	Ho Chi Minh, Vietnam Tel:+84-28.3894-0000	Short term	1	40,000	DD/MM/YYYY
	(VietinBank) – Ho Chi Minh Branch	etinBank) – Chi Minh	Subtot	al	40,000	
4	Vietnam Bank For Agriculture and Rural Development (Agribank) - My Thanh Branch	Ho Chi Minh City, Vietnam Tel:+84-28.3733-0000	Short term	1	26,750	DD/MM/YYYY
	Thanh Branch		Subtot	al	26,750	
	Total				•	381,967

X Short term: under 12 months, Medium term: 12 months to 60 months, Long term: above 60 months

<sup>\*\*</sup>Classification of debts: It is classified into 5 as follows: (1) Current/ Standard, (2) Special mentioned/ Watch,

<sup>(3)</sup> Sub-standard, (4) Doubtful, (5) Bad. In which, (3), (4), (5) are considered as non-performing loans.



### 6. LOAN SITUATION IN THE PAST 12 MONTHS (DD/MM/YYYY)

(Unit: Million VND)

Month	Outstanding debt	Credit Card debt	Total	Change
12/2023	120,918	0	120,918	N/A
1/2024	120,950	0	120,950	+32
2/2024	120,950	0	120,950	0
3/2024	120,950	0	120,950	0
4/2024	122,408	0	122,408	+1,458
5/2024	122,317	0	122,317	-91
6/2024	284,164	0	284,164	+161,847
7/2024	299,134	0	299,134	+14,970
8/2024	299,092	0	299,092	-42
9/2024	422,050	0	422,050	+122,958
10/2024	418,509	0	418,509	-3,541
11/2024	421,917	0	421,917	+3,408

<sup>(\*):</sup> The total debt includes debt in foreign currency that was converted to Vietnamese Dong at the exchange rate on the date of the transaction.

# 7. SPECIAL MENTIONED DEBTS IN THE PAST 12 MONTHS (DD/MM/YYYY)

- \*(2) of the following Classification of debts applied
- (1) Current/ Standard, (2) Special mentioned/ Watch, (3) Sub-standard, (4) Doubtful, (5) Bad.

No special mentioned debts in the past 12 months.

## 8. BAD DEBT HISTORY IN THE PAST 5 YEARS (DD/MM/YYYY)

 $\times(3)$ , (4), (5) of the following Classification of debts applied

(1) Current/ Standard, (2) Special mentioned/ Watch, (3) Sub-standard, (4) Doubtful, (5) Bad.

No bad debts in the past 5 years.



# 9. BOARD OF DIRECTORS AND SHAREHOLDERS

# Board of Directors (DD/MM/YYYY)

Name	Position	Born	Education	Nationality
Mr. Do Cao B	General Director	1957	Bachelor	Vietnamese
Mr. Nguyen Lam P	Deputy General Director	1963	Bachelor	Vietnamese
Mr. Do Son G	Chief Accountant	1981	Bachelor	Vietnamese

# $\pmb{Major\ shareholders\ (\text{DD/MM/YYYY})}$

No.	Shareholders	Nationality	Percentage of ordinary shares
1	Vietnam Sample Corporation	Vietnamese	65.25%
2	Mr. Do Bao A	Vietnamese	18.75%
3	Mr. Nguyen Van B	Vietnamese	16.00%



# **10.** LINKAGE (DD/MM/YYYY)

No.	Branch/ Factory	Address
1	Branch	Hanoi, Vietnam
2	Factory	Hanoi, Vietnam
3	Sales office	Hanoi, Vietnam
4	Showroom	Hanoi, Vietnam

No.	<b>Subsidiary</b> Address
1	Vietnam Sample Report of Banking & Financing Hanoi, Vietnam
	Services Co., Ltd.
2	Sample B Company Limited Da Nang, Vietnam
3	Sample C Joint Stock Company Hai Phong, Vietnam

No.	Related company	Address
1	Vietnam Sample Report of Telecom & Public	Ho Chi Minh, Vietnam
	Co., Ltd.	
2	Sample D Company Limited	Dong Nai, Vietnam
3	Sample E Company Limited	Binh Duong, Vietnam



# 11. BALANCE SHEET (The figures are fictitious for sample purposes)

(Unit: Million VND)

	2021	2022	2023
Current asset	2,234,704.0	2,536,108.0	4,063,360.0
Cash and cash equivalents	799,395.0	969,774.0	729,282.0
Short term investment	8,202.0	1,800.0	375,000.0
Trade receivables	517,681.0	567,473.0	681,137.0
Trade prepayment	57,944.0	92,770.0	128,189.0
Other receivables	90,285.0	100,035.0	811,540.0
Provision for bad debts	-134,528.0	-228,350.0	-17,685.0
Inventories	856,935.0	962,627.0	1,214,095.0
Other assets	38,790.0	69,979.0	141,802.0
Long-term assets	3,156,064.0	3,112,533.0	2,512,737.0
Long-term receivables from customers	20,807.0	34,280.0	15,877.0
Other long-term receivables	749,281.0	686,223.0	824.0
Fixed assets	753,707.0	696,401.0	881,500.0
Property investment	37,314.0	36,704.0	44,164.0
Long-term financial investments	1,532,826.0	1,605,226.0	1,517,863.0
Other long - term assets	62,129.0	53,699.0	52,509.0
Total assets	5,390,768.0	5,648,641.0	6,576,097.0



	2021	2022	2023
Liability	133,449.0	141,775.0	244,828.0
Current liability	131,404.0	114,755.0	207,805.0
Short-term borrowing and debts	4,530.0	6,580.0	5,721.0
Trade payables	27,129.0	40,051.0	52,557.0
Advances from customers	27,231.0	8,131.0	15,342.0
Other payables	72,514.0	59,993.0	134,185.0
Long-term liabilities	2,045.0	27,020.0	37,023.0
Trade payables	450.0	703.0	916.0
Other payables	365.0	24,217.0	33,567.0
Long term borrowings and debts	1,230.0	2,100.0	2,540.0
Equity	5,257,319.0	5,506,866.0	6,331,269.0
Owner's equity	5,192,317.0	5,439,526.0	6,262,360.0
Contributed equity	4,000,000.0	4,000,000.0	4,000,000.0
Capital surplus	389,066.0	473,216.0	857,990.0
Other owners Equity	12,600.0	65,301.0	43,222.0
Assets revaluation difference	45,031.0	24,465.0	34,722.0
Business development funds	23,790.0	32,145.0	24,782.0
Financial reserved funds	43,900.0	56,700.0	63,400.0
Other fund belong to owner's equity	577,229.0	722,430.0	953,293.0
Retained earnings	50,892.0	14,951.0	234,226.0
Restructure funds	49,809.0	50,318.0	50,725.0
Budgets sources	65,002.0	67,340.0	68,909.0
Minority interest	0.0	0.0	0.0
Total liability and Equity	5,390,768.0	5,648,641.0	6,576,097.0



# 12. INCOME STATEMENT (The figures are fictitious for sample purposes)

(Unit: Million VND)

	2021	2022	2023
Net sales and services	1,207,738.0	1,278,149.0	1,891,105.0
Cost of goods sold	1,200,223.0	1,210,624.0	1,684,231.0
Gross Profit	7,515.0	67,525.0	206,874.0
Financial income	997,129.0	1,139,494.0	1,431,196.0
Financial costs	40,922.0	67,344.0	1,558.0
In Which: Interest expense	221.0	386.0	297.0
Selling expenses	56,922.0	84,814.0	137,457.0
General and Administrative Expenses	166,989.0	204,029.0	137,405.0
Net operating profit	739,811.0	850,832.0	1,361,650.0
Extraordinary income	10,501.0	30,942.0	5,468.0
Extraordinary expenses	20,022.0	24,718.0	33,615.0
Net Profit Before Tax	730,290.0	857,056.0	1,333,503.0
Income tax expense	9,860.0	10,017.0	10,416.0
	ŕ	,	,
Income tax delay  Net Profit After Tax	0.0 <b>720,430.0</b>	0.0 <b>847,039.0</b>	0.0 <b>1,323,087.0</b>



# 13. FINANCIAL INDICATORS (The figures are fictitious for sample purposes)

	Ratios	Formula Overview	2021	2022	2023
Profitability ratios	Gross Profit Margin	Gross Profit / Net Sales	0.62%	5.28%	10.94%
	Operating Profit Margin	Operating Profit / Net Sales Profit Before Tax/ Net	61.26%	66.57%	72.00%
	Profit Before Tax Margin	Sales	60.47%	67.05%	70.51%
	Operating Return on Asset	Operating Profit / Asset Current net sales/ Previous	13.72%	15.06%	20.71%
	Sales growth	net sales -1	N/A	5.83%	47.96%
Activity	Asset Turnover	Net Sales/ Asset	0.22	0.23	0.29
Activity ratios	Inventory Turnover Period	Net Sales/ Asset	0.22	0.23	0.29
	(monthly)	Inventory / Monthly Sales	8.51	9.04	7.70
	Receivable Turnover Period (monthly)	Receivable/ Monthly Sales	5.14	5.33	4.32
	Payable Turnover Period (monthly)	Payable /Monthly Sales Monthly	0.27	0.38	0.33
	Cash Conversion Cycle (monthly)	Inventory + Monthly Receivables - Monthly Payables	13.38	13.99	11.69
	Fixed Asset Turnover (monthly)	Fixed Asset/ Monthly Sales	7.49	6.54	5.59
12 1	Essile To Assal Paris	Essides (Texal Asset	07.520/	07.400/	06.200
Financial Leverage	Equity To Asset Ratio	Equity / Total Asset	97.52%	97.49%	96.28%
Ratios			1700.64	2210.02	1955.37
	Current Ratio Fixed Asset To Equity	Liquid Asset / Liquid Debt	%	%	%
	Ratio Borrowings To Sales	Fixed Asset / Equity Borrowings / Monthly	14.34%	12.65%	13.92%
	(monthly)	Sales	5.72%	8.15%	5.24%
	Interest Coverage Ratio (times)	Operating Income / Interest expenses	3347.56	2204.23	4584.68



### **14. FINANCIAL CHARTS** (Unit: Million VND)

(The figures are fictitious for sample purposes)



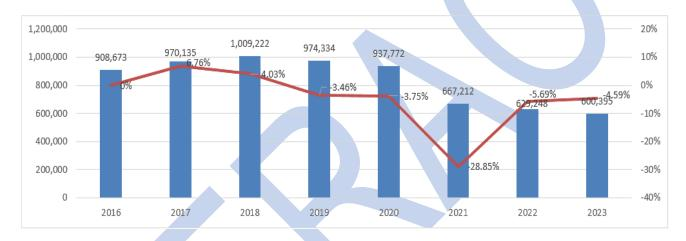


# 15. CHANGES IN TOTAL ASSETS, EQUITY, NET SALES AND NET PROFIT AFTER TAX (Unit: Million VND)

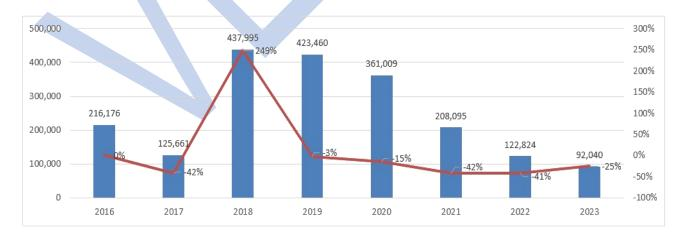
(The figures are fictitious for sample purposes)

\*Regarding TOTAL ASSETS, EQUITY, NET SALES AND NET PROFIT AFTER TAX the last three years are the most up-to-date information available. Previous data represents the latest information accessible at those respective points in time. It's possible that these figures have been revised since then, but those changes are not reflected here. This information is provided for reference purposes only.

#### **TOTAL ASSETS**

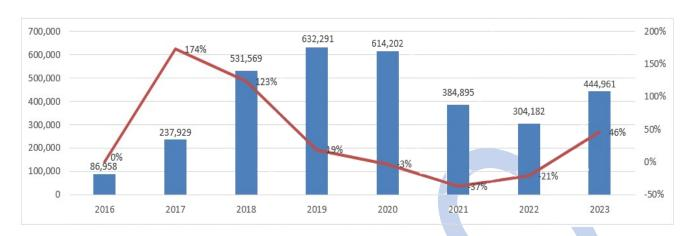


#### **EQUITY**

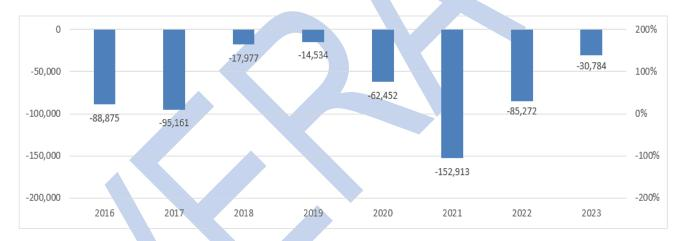




#### **NET SALES**



#### **NET PROFIT AFTER TAX**





# 16. CREDIT RISK EVALUATION

Credit rating is a combination of financial information and non-financial information. These factors include:

Financial information	Non-financial information
Financial status	Principals
Payments	Management
Accumulated profitability	Scale of operations
Growth of revenue	Years in business

# **CREDIT RATING & RISK ANALYSIS**

Year	Credit rating	Description
2021	AA	The company has VERY STRONG capacity to meet its financial commitments but carries a higher risk than AAA companies
2022	A	The company has STRONG capacity to meet its financial commitments, but has less stability than higher rated companies
2023	A	The company has STRONG capacity to meet its financial commitments, but has less stability than higher rated companies



# **APPENDIX**

#### **VIETNAM CREDIT RATING CRITERIAS**

Rating	Summary	Description
AAA	Highest	The company has EXCEPTIONAL STRONG capacity for timely payment of all its financial commitments.
AA	Very high	The company has VERY STRONG capacity to meet its financial commitments but carries a higher risk than AAA companies.
A	High	The company has STRONG capacity to meet its financial commitments, but has less stability than higher rated companies
BBB	Good	The company has ADEQUATE capacity to meet financial commitments but has less stability than higher rated companies.
ВВ	Above Average	The company is expected to be VULNERABLE TO ADVERSE changes in circumstances and economic conditions.
В	Average	The company's stability is expected to be IMPAIRED by adverse changes in circumstances and economic conditions.
CCC	Below Average	The company's capacity for meeting financial commitments is SOLELY RELIANT UPON favorable conditions
CC	Poor	The company manages to operate but posing HIGH default risk.
С	Very Poor	The company is posing VERY HIGH default risk.
D	Default	The company is DEFAULTED



# **Disclaimer**

VERAC Company Limited (VERAC) has taken due care and caution in preparing this Report. Information has been obtained from miscellaneous sources, which it considers reliable. However, VERAC does not guarantee the accuracy, adequacy or completeness of any information and is not responsible for any errors or omissions or for the results obtained from the use of such information. VERAC is not liable for reader's decisions, which may be based on the views expressed in this Report. VERAC especially states that it has no financial liability whatsoever to the subscribers/ users/ transmitters/ distributors of this Report. No part of this Report may be published/ reproduced in any form without VERAC's prior written approval.

### **VERAC Company Limited. (VERAC)**

Address: 85 Hoang Sa Street, Da Kao Ward, District 1,

Ho Chi Minh City, Vietnam Email: <a href="mailto:info@verac-vn.com">info@verac-vn.com</a>
TEL: +84 (28) 2248-7770